

PERFORMANCE UPDATE May 2014



BCSP Priorities 2013/14

		2013/14	YTD
Key Outcome	Measure	Measure	Performance
Total Recorded Crime	Reduce Total Recorded Crime	-5.0%	3.0%
Perceptions of Safety	BCC Tracker respondents 'feel safe during the day'	94.0%	93.0%
Violence With Injury (VWI)	Reduce VWI Recorded Crime	-9.0%	11.6%

		2013/14	YTD
Strategic Thematic Priorities	Measure	Target	Performance
	All re-offending - Adults & Juveniles (Birmingham)	26.2%	27.0%
	Probation - Court Orders (SWM Area)	35.1%	31.8%
Tackling Re-offending*	Juveniles - YOTS (Birmingham)	35.3%	33.0%
	PPO (Birmingham)	75.1%	67.5%
	DIP (Birmingham)	57.5%	52.9%
Austi Casial Dahariana	% WMP customer satisfaction with ASB service	80.0%	75.1%
Anti-Social Behaviour	% BCC customer satisfaction with ASB service	TBC	N/A
	Reduce Total Recorded Crime	-8.0%	-4.9%
Night-Time Economy	Reduce VWI	-10.0%	1.5%
(BWSA,2000-0459hrs)	Reduce Mobile Phone Theft	-7.0%	-13.6%
	Purple Flag' Status	(Retain)	Retained
	Reduce re-offending in identified cohort	N/A	N/A
Gang Violence	Reduce knife-enabled VWI	(Baseline 296)	25.5%
	Reduce gun-enabled VWI	(Baseline 63)	11.1%
Danie d'all'alance	Reduce Domestic Most Serious Violence (MSV)	-9.0%	20.3%
Domestic Violence	Reduce Domestic VWI	-9.0%	20.2%

^{*}Re-offending 'Measure' and Performance are based on moving average.

Not hitting target
Improving
Hitting target

Copyright & Restrictions

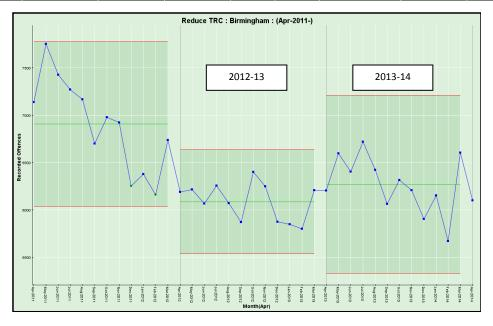
All information discussed during this document and meeting is restricted ('Protect' level) and must not be disclosed to third parties, other than employees of relevant organisations. All maps within this report are reproduced from the Ordinance Survey mapping with the permission of the Controller of Her Majesty's Stationery Office © Crown

copyright. Unauthorised reproduction infringes Crown copyright and may lead to prosecution or civil proceedings. West Midlands Police Licence No. 100022494 (2014).



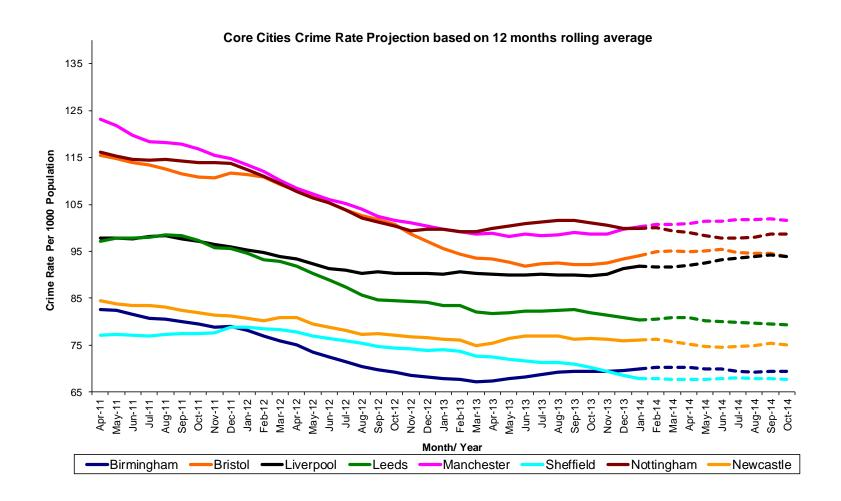
Total Recorded Crime

Total Reco	Total Recorded Crime													
1st April 2012- 31st Mar 2013 Baseline	Measure	LPU	1st Apr '12 - 31st Mar '13	1st Apr '13 - 31st Mar '14	Change	% Change	District	1st Apr '12 - 31st Mar '13			% Change			
							Hall Green	6019	6476	457	7.6%			
18507	-4%	East	18506	20517	2011	2011 10.9% H	Hodge Hill	6138	6808	670	10.9%			
							Yardley	6349	7233	884	13.9%			
10883	-4%	North	10880	10521	250	-3.3%	Erdington	7025	6773	-252	-3.6%			
10003	-4%	NOTH	10000	10521	-359	-359 -3.3%	Sutton Coldfield	3855	3748	-107	-2.8%			
				18529	18529					Edgbaston	5941	6144	203	3.4%
18447	-5%	South	18445			18529	84	0.5%	Northfield	6691	6554	-137	-2.0%	
							Selly Oak	5813	5831	18	0.3%			
25228	-6%	West &	25210	25683	473	1.9%	Ladywood	19390	19799	409	2.1%			
20220	-0%	Central	25210	20003	4/3	1.9%	Perry Barr	5820	5884	64	1.1%			
73065	-5%	Birmingham	73041	75250	2209	3.0%								
	Fall in performance and not meeting Measure													
	Improveme	ent in performan	ce, but not ac	hieving Measu	ire		·							
	Achieving Measure													





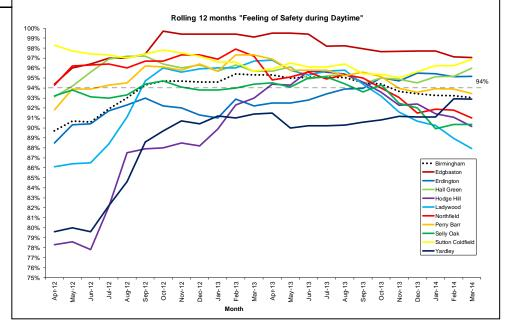
Core City Comp	Core City Comparison - Total Recorded Crime (12 Months)										
CSP	Apr '12 - Mar '13	Apr '13 - Mar '14	% Change	Apr'13 - Mar'14 per 1000 population							
Sheffield	40089	37550	-6%	68.1							
Birmingham	72170	75287	4%	70.1							
Newcastle	20906	21013	1%	75.3							
Leeds	61634	60650	-2%	80.8							
Liverpool	42019	42769	2%	91.8							
Bristol	40036	40649	2%	95.0							
Nottingham	30121	30220	0%	99.4							
Manchester	49641	50837	2%	101.1							





BCC Tracker Respondents 'feel safe during the day'

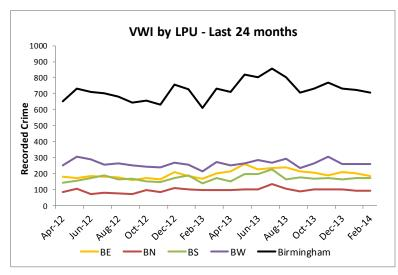
	Measure: 94% of People in Birmingham "feel safe during the day"										
LPU	Apr'12 - Mar'13	Apr'13 - Mar'14	Change	District	Apr'12 - Mar'13	Apr'13 - Mar'14	Change				
				Hall Green	95.7%	96.0%	0.3%				
East	93.4%	93.0%	-0.4%	Hodge Hill	93.0%	90.1%	-2.9%				
				Yardley	91.4%	92.9%	1.5%				
North	94.0%	96.0%	2.0%	Erdington	92.2%	95.2%	3.0%				
NOITH	94.0%	90.0%	2.0%	Sutton Coldfield	95.7%	96.9%	1.2%				
				Edgbaston	99.1%	97.1%	-2.0%				
South	96.9%	92.8%	-4.1%	Northfield	97.2%	91.0%	-6.2%				
				Selly Oak	94.4%	90.3%	-4.1%				
West &	97.0%	90.6%	-6.4%	Ladywood	96.7%	87.9%	-8.8%				
Central	97.0%	90.6%	-0.4%	Perry Barr	97.3%	93.4%	-3.9%				
Birmingham	95.3%	93.0%	-2.3%								
	Fall in performance and not meeting Measure										
	Improvement	in performand	e, but not a	chieving Measure	<u> </u>						
	Achieving Me	asure									

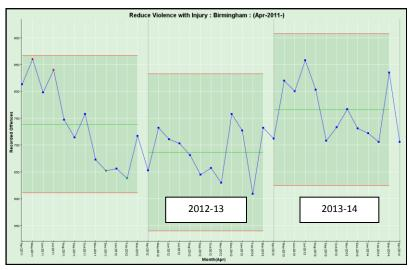




Reduce Violence With Injury

Violence V	Vith Injui	ry										
1st April 2012- 31st Mar 2013 Baseline	Measure	LPU	1st Apr '12 - 31st Mar '13	1st Apr '13 - 31st Mar '14	Change	% Change	District		1st Apr '13 - 31st Mar '14		% Change	
							Hall Green	640	796	156	24.4%	
2140	-9%	East	2138	2596	458	458 21.4% H	Hodge Hill	816	984	168	20.6%	
							Yardley	682	816	134	19.6%	
1057	-6%	North	1058	1204	146	13.8%	Erdington	758	862	104	13.7%	
1057	-0%	NOTH	1056	1204		13.8%	Sutton Coldfield	300	342	42	14.0%	
							Edgbaston	605	673	68	11.2%	
1950	-10%	South	1949	2159	2159	210	10.8%	Northfield	746	839	93	12.5%
							Selly Oak	598	647	49	8.2%	
3093	-10%	West &	3093	3235	142	4.6%	Ladywood	2399	2483	84	3.5%	
3093	-10%	Central	3093	3233	142	4.0%	Perry Barr	694	752	58	8.4%	
8240	-9%	Birmingham	8238	9194	956	11.6%						
	Fall in perfo	rmance and no	t meeting Meas	sure								
	Improveme	nt in performan	ce, but not ach	ieving Measur	е							
	Achieving N	<i>l</i> leasure										







Tackling Re-offending

Single Indicator - Proven Reoffending Rate 12 Months*	National 12 Month Average	Local 12 Month Average*	Performance (to National Average)
All Reoffending - Adults and Juveniles - Birmingham	26.2%	27.0%	0.8%
Probation - Court Orders (SWM Area)	35.1%	31.8%	-3.3%
Juvenile - Birmingham (YOTS)	35.3%	33.0%	-2.3%
PPO - Birmingham	75.1%	67.5%	-7.6%
DIP - Birmingham	57.5%	52.9%	-4.6%

^{*}Latest figures as at 01/05/14



Anti-Social Behaviour

LPU	Measure %	Apr'13 - Mar'14	Variance
East	80.0%	73.0%	-7.0%
North	80.0%	75.4%	-4.6%
South	80.0%	74.7%	-5.3%
West & Central	80.0%	79.3%	-0.7%
Birmingham	80.0%	75.1%	-4.9%

	YTD (Apr'13 - Mar'14)			
BCC Measure	Positive			
	Response	n		
How easy was it to report a complaint?	70.3%	149/212		
Agree a course of action with IO?	74.2%	98/132		
Were agreed actions met?	60.5%	75/124		
Rate staff member dealing with complaint.	71.3%	144/202		



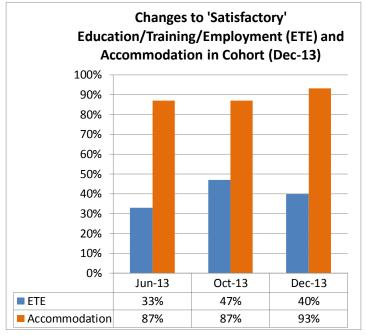
Night-Time Economy

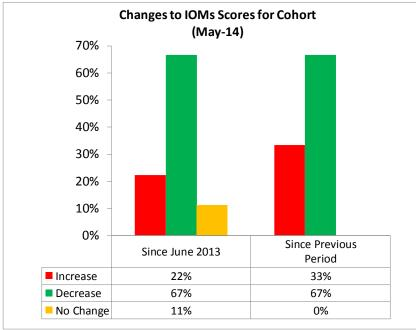
City Centr	e (BWS)	A) NTE (2000-0459hrs	s)							
1st April 2012- 31st Mar 2013 Baseline	Measure	Indicator 1st Apr '12 - 31st Mar '13		1st Apr '13 - 31st Mar '14	Change	% Change				
3060	-8%	Total Recorded Crime	3056	2907	-149	-4.9%				
712	-10%	Violence With Injury	713	724	11	1.5%				
985	-7%	Mobile Phone Theft	985	851	-134	-13.6%				
N/A		Retain Purple Flag Status		N/A		Retained				
	Fall in performance and not meeting Measure									
	Improveme	ent in performance, but not acl	nieving Measure							
	Achieving	Measure								



Gang Violence

Selected \	/iolence	Statistics							
1st April 2012- 31st Mar 2013 Baseline	Measure	Indicator	1st Apr '12 - 31st Mar '13	Change	% Change				
N/A	N/A	Reduce re-offending in identified cohort	N/A (See below)						
296	N/A	Reduce knife-enabled VWI	349	438	89	25.5%			
63	N/A	Reduce gun-enabled VWI	63	70	7	11.1%			
	Fall in perf	ormance and not meeting Measure							
	Improvement in performance, but not achieving Measure								
	Achieving	Measure							







Domestic Violence

Domestic Related Most Serious Violence											
1st April 2012- 31st Mar 2013 Baseline	Measure	LPU	1st Apr '12 - 31st Mar '13	1st Apr '13 - 31st Mar '14	Change	% Change	District	1st Apr '12 - 31st Mar '13	1st Apr '13 - 31st Mar '14	Change	% Change
53	-9%	East	52	66	14	26.9%	Hall Green	14	20	6	42.9%
							Hodge Hill	24	31	7	29.2%
							Yardley	14	15	1	7.1%
15	-9%	North	15	27	12	80.0%	Erdington	12	21	9	75.0%
							Sutton Coldfield	3	6	3	100.0%
58	-9%	South	58	54	-4	-6.9%	Edgbaston	25	17	-8	-32.0%
							Northfield	22	25	3	13.6%
							Selly Oak	11	12	1	9.1%
52	-9%	West &	52	66	14	26.9%	Ladywood	33	43	10	30.3%
		Central					Perry Barr	19	23	4	21.1%
178	-9%	Birmingham	177	213	36	20.3%					
	Fall in performance and not meeting Measure										
	Improvement in performance, but not achieving Measure										
	Achieving Measure										

