Solihull Stop and Search

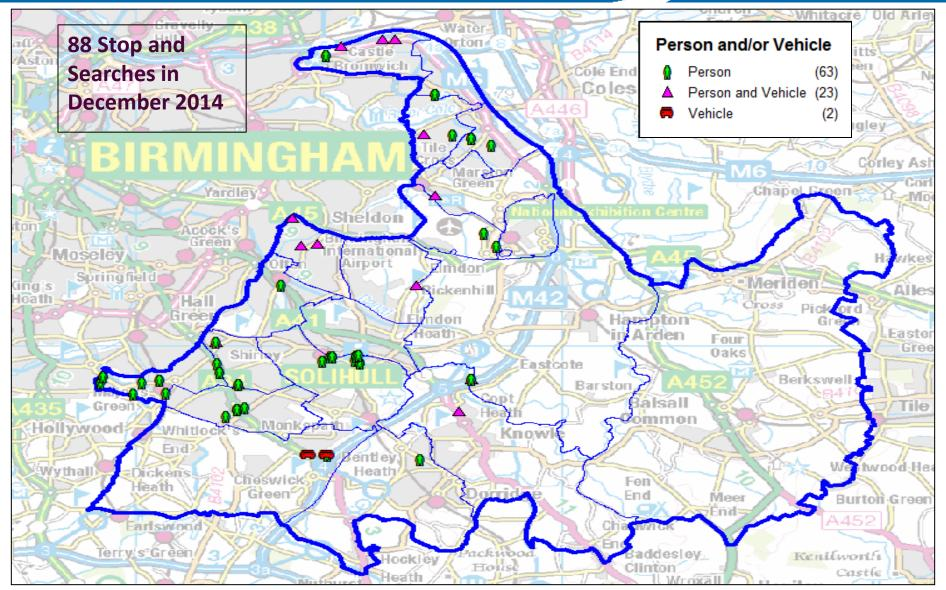
December 2014



Serving our communities, protecting them from harm



www.west-midlands.police.uk



Serving our communities, protecting them from harm

www.west-midlands.police.uk

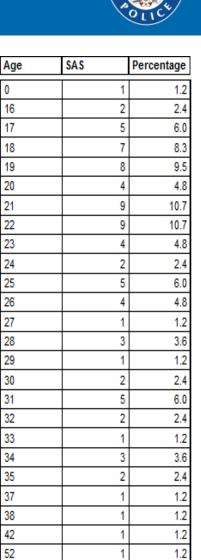
Ethnic_Desc	SAS	Percentage
ASIAN OR ASIAN BRITISH - PAKISTANI	6	6.8
ASIAN OR ASIAN BRITISH - INDIAN	2	2.3
ASIAN OR ASIAN BRITISH - OTHER	1	1.1
BLACK OR BLACK BRITISH - CARIBBEAN	2	2.3
BLACK OR BLACK BRITISH - OTHER	1	1.1
MIXED - WHITE AND BLACK CARIBBEAN	4	4.5
NOT APPLICABLE	2	2.3
WHITE - OTHER	6	6.8
WHITE - BRITISH	64	72.7
Total	88	100.0

Status	SAS	Percentage
Live Record	64	72.7
Retrospective Record	24	27.3
Total	88	100.0

Neighbourhood	SAS	Percentage
Bickenhill	5	5.7
Birmingham International Airport	2	2.3
Blythe	3	3.4
Castle Bromwich	6	6.8
Chelmsley Wood	4	4.5
Dorridge and Hockley Heath	1	1.1
Elmdon	2	2.3
Kingshurst and Fordbridge	4	4.5
Knowle	4	4.5
Lyndon	5	5.7
Olton	1	1.1
Shirley East	6	6.8
Shirley South	8	9.1
Shirley West	10	11.4
Silhill	5	5.7
Smith's Wood	2	2.3
St. Alphege	20	22.7
Not in WMP	0	0.0
Total	88	100.0

Outcome_Description	SAS	Percentage
Arrested - Consequence of Stop and Search	10	11.4
Cannabis Warning	1	1.1
Community Resolution	1	1.1
Fixed Penalty	2	2.3
NFA	73	83.0
Street Summon	1	1.1
Total	88	100.0

Object_Description	Power_Description	SAS	Percentage
Articles for burglary/theft/fraud/TWOC	Section 1 PACE	10	11.4
Items for criminal damage	Section 1 PACE	1	1.1
Items for going equipped	Section 1 PACE	6	6.8
Offensive weapon/bladed article	Section 1 PACE	2	2.3
Search For Drugs	S23 Misuse of Drugs Act	43	48.9
Stolen Items	Section 1 PACE	26	29.5
	Total	88	100.0



84

100.0

52 Total

Serving our communities, protecting them from harm

www.west-midlands.police.uk

Stop_Date	SAS	Percentage
02/12/2014	3	3.4
03/12/2014	1	1.1
05/12/2014	1	1.1
06/12/2014	3	3.4
07/12/2014	2	2.3
08/12/2014	5	5.7
09/12/2014	2	2.3
10/12/2014	5	5.7
11/12/2014	4	4.5
12/12/2014	16	18.2
13/12/2014	5	5.7
14/12/2014	4	4.5
15/12/2014	5	5.7
17/12/2014	5	5.7
18/12/2014	6	6.8
19/12/2014	2	2.3
20/12/2014	1	1.1
21/12/2014	1	1.1
25/12/2014	7	8.0
26/12/2014	2	2.3
28/12/2014	2	2.3
30/12/2014	6	6.8

Day	SAS	Percentage
Sunday	9	10.2
Monday	10	11.4
Tuesday	11	12.5
Wednesday	11	12.5
Thursday	17	19.3
Friday	21	23.9
Saturday	9	10.2
Total	88	100.0

Sector	SAS	Percentage
Meriden	31	35.2
Solihull	57	64.8
Not in WMP	0	0.0
Total	88	100.0

PAcode_name	SAS	Percentage
SH01_Chelmsley_Town	7	8.0
Not in a Priority Area	81	92.0
Total	88	100.0

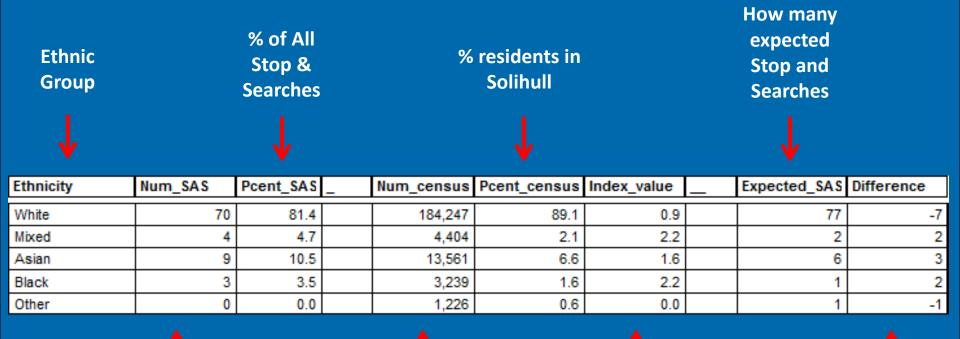


Shift	SAS	Percentage
Earlies 08:00 to 15:59	12	13.6
Lates 15:00 to 23:59	39	44.3
Nights 22:00 to 06:59	52	59.1

Start_Hour	SAS	Percentage
00	21	23.9
01	13	14.8
02	3	3.4
03	1	1.1
10	3	3.4
13	2	2.3
14	6	6.8
15	1	1.1
16	5	5.7
18	4	4.5
19	2	2.3
20	1	1.1
21	12	13.6
22	7	8.0
23	7	8.0
Total	88	100.0

Comparison of Stop and Searches to Census 2011 Data

(Solihull LPU November 2014)





Number of residents in Solihull



Difference between the expected and actual number of Searches